## **RETAIL FOR LEASE**

420 E MAIN AVE | BISMARCK, ND







## **PROPERTY SUMMARY**



#### PROPERTY DESCRIPTION

Newly renovated space in the historic Patterson Building is available for the first time ever. This lower level bar/restaurant space has polished concrete flooring, Men's and Women's bathrooms with all fixtures installed, a new bar, and new lighting and paint. There is ample room for seating in the bar area and a private meeting room. Great opportunity to create an underground venue.

\*Lease application may be required.

#### PROPERTY HIGHLIGHTS


- Completely renovated interior
- Exterior stairwell access on N 5th Street under construction
- · Newly installed bar with storage behind
- Private dining/meeting room
- Updated bathrooms, paint, and light fixtures

#### OFFERING SUMMARY

Lease Rate Monthly:	\$4,775.00 per month (Includes \$640 Operating cost built in )
Lease Rate SF/Yr:	\$13.87 (Includes \$640 Operating cost built in )
Available SF:	4,130 SF
Building Size:	107,646 SF
Zoning:	DC-Core Zoning District



# **ADDITIONAL PHOTOS**





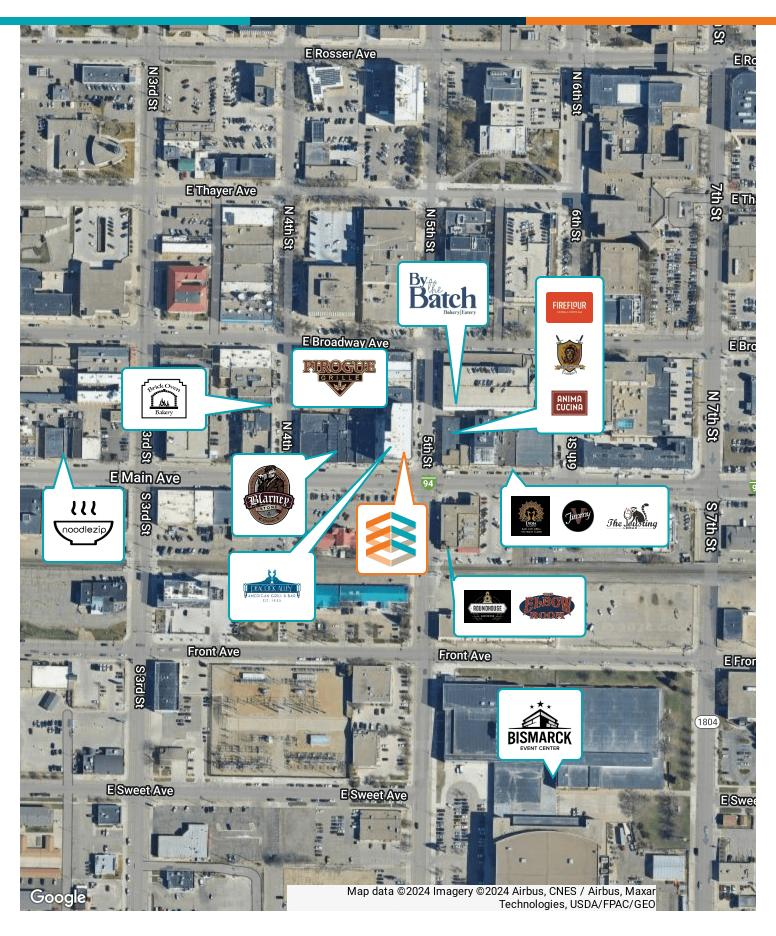








## **SURROUNDING AREA**



## DOWNTOWN BISMARCK PARKING

## MONTHLY AND HOURLY RATES

701-222-8954 FOR MORE INFO

#### **THIRD & MAIN RAMP**

- Monthly Rent Rates:
- Level 2 Reserved \$75.00
- Covered Parking \$64.00
- Roof-top Parking \$40.00
- Nights: 4 PM to 4 AM \$26.00
- Hourly: \$1.50/hr or \$8/day





#### **PARKADE: 6TH & BROADWAY**

- Monthly Rent Rates:
- Covered Parking \$64.00
- Roof-top Parking \$40.00
- Nights: 4 PM to 4 AM \$26.00
- Hourly: \$1.50/hr or \$8/day





#### **GALLERIA: 7TH & BROADWAY**

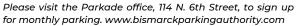
- Monthly rent rate is \$64.00
- Hourly: \$1.50/hr or \$8/day





#### **SIXTH & THAYER RAMP**

- Monthly Rent Rates:
- Covered Parking \$64.00
- Roof-top Parking \$40.00
- Hourly: \$1.50/hr or \$8/day



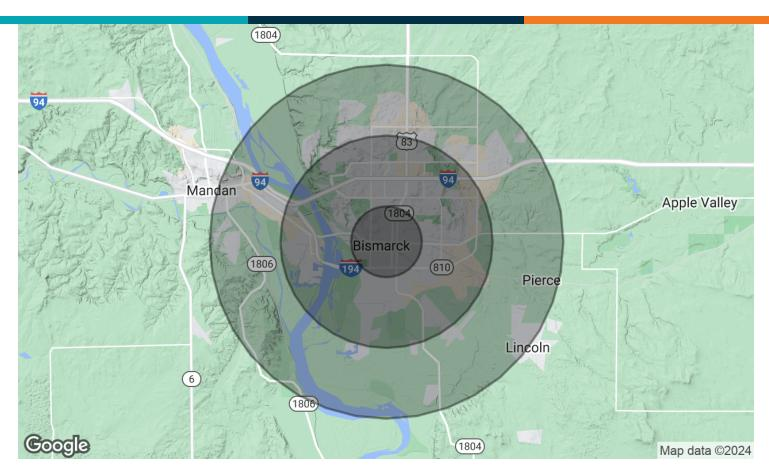








## **DEMOGRAPHICS MAP & REPORT**



POPULATION	1 MILE	3 MILES	5 MILES
Total Population	11,957	63,228	85,806
Average Age	37.9	38.3	38.1
Average Age (Male)	37.8	36.1	35.9
Average Age (Female)	38.5	41.1	41.1
HOUSEHOLDS & INCOME	1 MILE	3 MILES	5 MILES
Total Households	5,835	28,847	37,829
# of Persons per HH	2.0	2.2	2.3
# of Persons per HH  Average HH Income	2.0 \$45,964	2.2 \$56,799	\$62,826

<sup>\*</sup> Demographic data derived from 2020 ACS - US Census



# BUILDING RELATIONSHIPS. BUILDING THE COMMUNITY. TM



### **KYLE HOLWAGNER, CCIM, SIOR**

Partner | Broker Associate 701.400.5373 kyle@thecragroup.com



## **BRETT BINA, COMMERCIAL REALTOR®**

Advisor 701.527.9101 brett@thecragroup.com







@THECRAGROUP

Although information has been obtained from sources deemed reliable, neither Owner nor CRA makes any guarantees, warranties, or representations, express or implied, as to the completeness or accuracy as to the information contained herein. You should conduct a careful, independent investigation of the property and verify all information. Any reliance on this information is solely at your own risk. The Property may be withdrawn without notice. Neither Owner nor CRA accepts any liability for any loss or damage suffered by any party resulting from reliance on this information. Photos, logos, and other images herein are the property of their respective owners. Use of these images without the express written consent of the owner is prohibited.