

## 270 Walker Drive, State College, PA 16801



## **46,277 SF | OFFICE BUILDING | \$3.8M**

### **PROPERTY OVERVIEW**

Class B Office Building with a current occupancy of 77%, 5.04 acres, professionally landscaped, built in 1986, superior access to major highways such as I-99, Rt 322, Rt 26, quiet setting with beautiful views of PSU Football Stadium, Bryce Jordan Center, and mountains.

### **DEMOGRAPHICS**

	1 MILE	5 MILES	10 MILES
Total Households	654	29,372	46,107
Total Population	1,554	90,891	130,565
Average HH Income	\$88,928	\$57,822	\$62,780

### PROPERTY HIGHLIGHTS

- Professional, Class B office space
- Superior access to major highways such as I-99, Rt 322, Rt 26
- Prime investment opportunity.
- Long-standing, established tenants.
- Rent from \$15-\$20/ SF.
- Brick and cedar exterior.
- Large open common areas with expose brick walls
- 176 parking spots with a 4.8 parking ratio
- Large windows that provide plenty of natural light
- Only 1 mile from Penn State University.



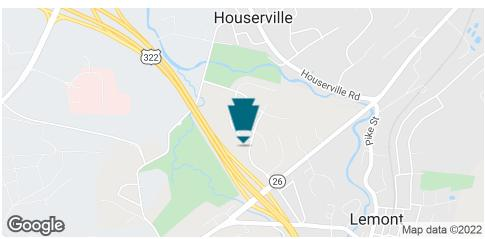
Kandy Weader +18142370311 x205 kweader@kreglp.com | kregcommercial.com

# EXECUTIVE SUMMATZY



## 46,277 SF | OFFICE BUILDING





#### **OFFERING SUMMARY**

Sale Price: \$2,500,000

Cap Rate: 8.5%

Available SF: 153 - 6,400 SF

Lot Size: 5.04 Acres

Year Built: 1986

Building Size: 46,277 SF

Zoning: RO - Residential Office

Market: State College

Price / SF: \$54.02

#### **LOCATION OVERVIEW**

State College Highlights/Facts

- One of the most educated U.S. cities with 63% of the population having degree(s)
- · Large, entry-level population
- County population of 159,178

# HIGHLAND OFFICE CENTER

# ADDITIONAL PHOTOS



## **46,277 SF | OFFICE BUILDING**





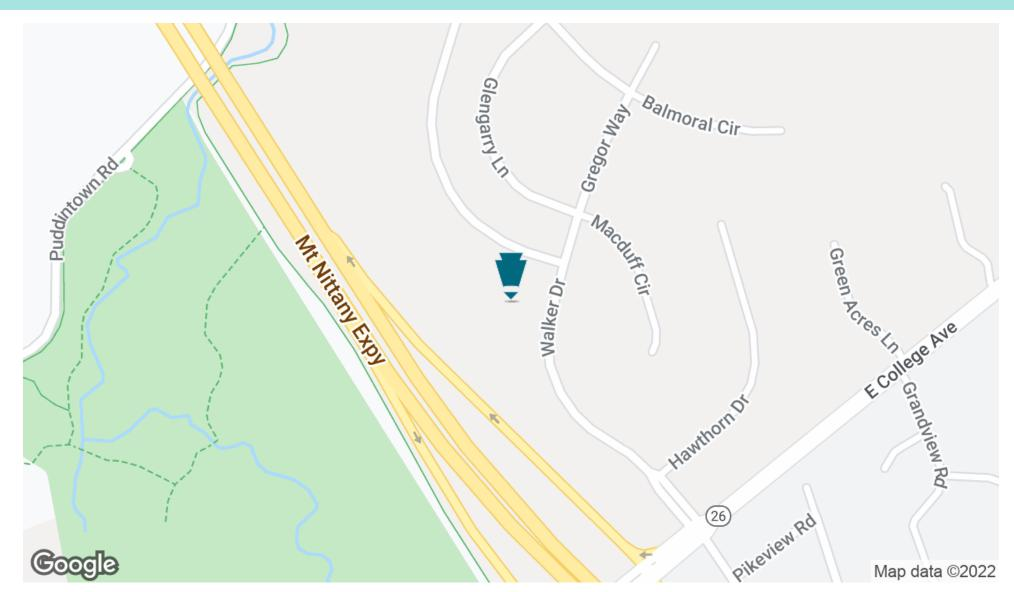


# HIGHLAND OFFICE CENTER

# LOCATION MAPS



## **46,277 SF | OFFICE BUILDING**

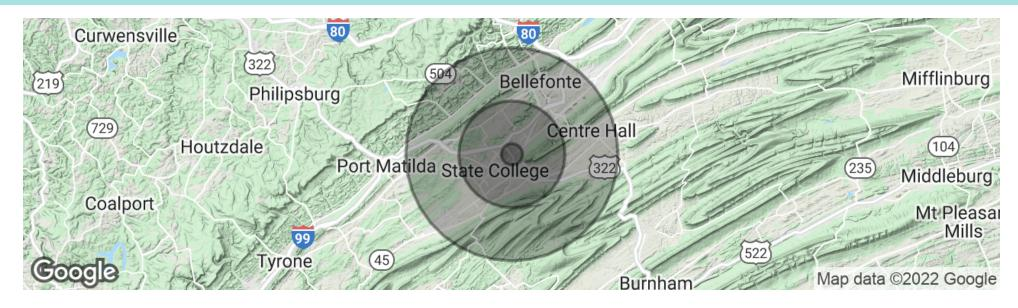




# DEMOGRAPHICS MAP & REPOTET



### 46,277 SF | OFFICE BUILDING



POPULATION	1 MILE	5 MILES	10 MILES
Total population	1,554	90,891	130,565
Median age	40.7	28.4	30.7
Median age (Male)	38.3	27.8	30.0
Median age (Female)	44.0	28.2	30.9
HOUSEHOLDS & INCOME	1 MILE	5 MILES	10 MILES
HOUSEHOLDS & INCOME  Total households	<b>1 MILE</b> 654	<b>5 MILES</b> 29,372	<b>10 MILES</b> 46,107
Total households	654	29,372	46,107

<sup>\*</sup> Demographic data derived from 2010 US Census

