

For Lease

# Office Space

1,154 SF | \$12.00 SF/month



## 1645 Avenue D Suite E

Billings, Montana 59101

## **Property Highlights**

- Prime Midtown Office Space
- 1,154 Square Feet
- \$12.00 (PSF) Full Service (minus janitorial and data)
- Multiple offices with large reception area
- Off street parking
- Excellent frontage to 17th Street West
- Contact Brokers for more information

### **Property Description**

Plaza 1 is a full service office building with excellent frontage and adequate parking available. Centrally located with amenities close by.

OFFERING SUMMARY			
Available SF	1,154 SF		
Lease Rate	\$12.00/SF (Utilities Included)		

	DEMOGRAPHIC	S
Stats	Population	Avg. HH Income
1 Mile	12,847	\$55,422
3 Miles	65,120	\$59,046
5 Miles	110,693	\$57,598

#### For more information

#### Tyler Samson

O: 406 671 8257 tsamson@naibusinessproperties.com

#### Rica Dombrovski


O: 406 294 6311 rdombrovski@naibusinessproperties.com

NO WARRANTY OR REPRESENTATION, EXPRESS OR IMPLIED, IS MADE AS TO THE ACCURACY OF THE INFORMATION CONTAINED HEREIN, AND THE SAME IS SUBMITTED SUBJECT TO ERRORS, OMISSIONS, CHANGE OF PRICE, RENTAL OR OTHER CONDITIONS, PRIOR SALE, LEASE OR FINANCING, OR WITHDRAWAL WITHOUT NOTICE, AND OF ANY SPECIAL LISTING CONDITIONS IMPOSED BY OUR PRINCIPALS NO WARRANTIES OR REPRESENTATIONS ARE MADE AS TO THE CONDITION OF THE PROPERTY OR ANY HAZARDS CONTAINED THEREIN ARE ANY TO BE IMPLIED.

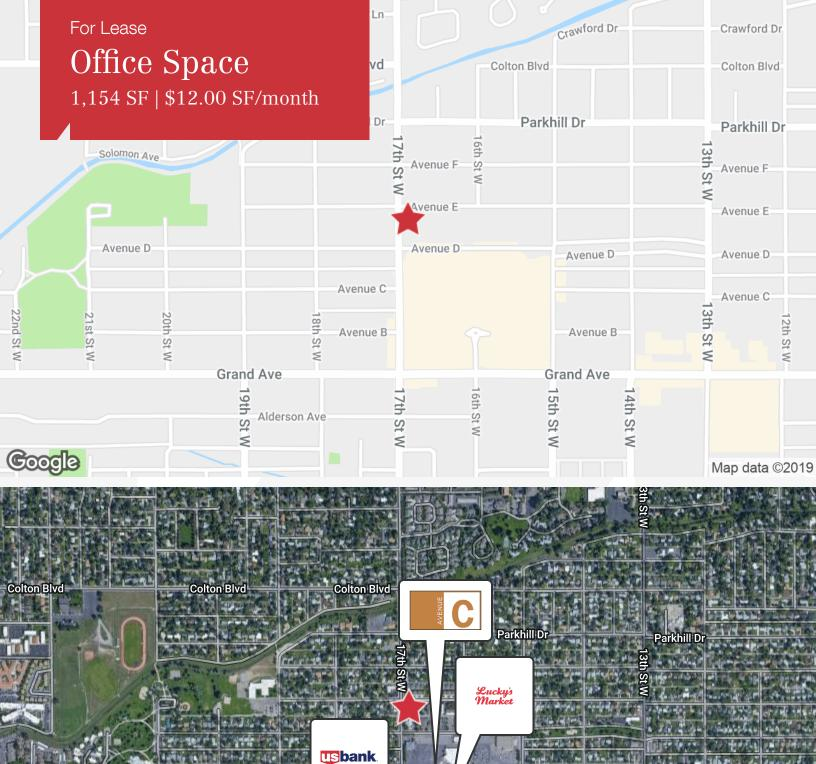
3312 4th Avenue North Billings, MT 59101 406 256 5000 tel naibusinessproperties.com







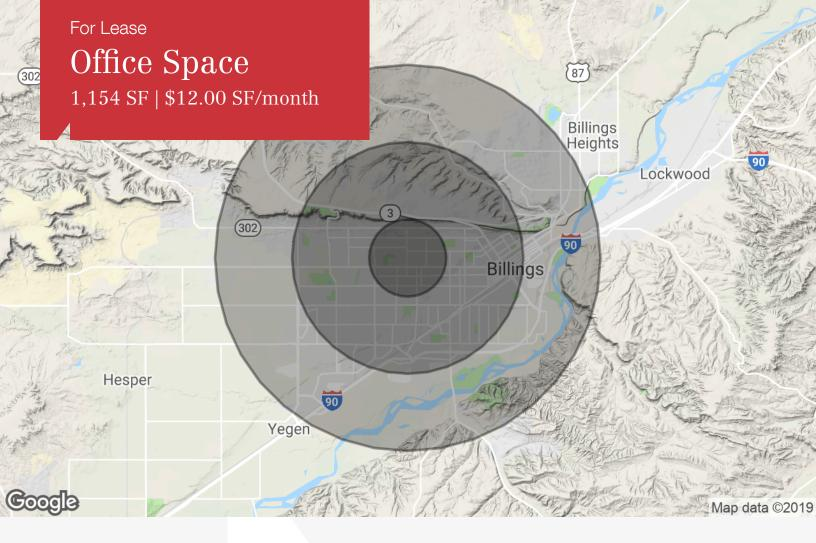




**T** ⋅ · Mobile



Ave Lewis Ave Map data ©2019 Google Imagery ©2019 , Maxar Technologies, USDA Farm Service Agenc



Population	1 Mile	3 Miles	5 Miles	
TOTAL POPULATION	12,847	65,120	110,693	
MEDIAN AGE	37.2	38.2	37.9	
MEDIAN AGE (MALE)	35.2	36.3	36.1	
MEDIAN AGE (FEMALE)	40.9	41.0	40.0	
Households & Income	1 Mile	3 Miles	5 Miles	
TOTAL HOUSEHOLDS	5,932	28,633	48,329	
# OF PERSONS PER HH	2.2	2.3	2.3	
AVERAGE HH INCOME	\$55,422	\$59,046	\$57,598	
AVERAGE HOUSE VALUE	\$176,014	\$195,606	\$185,998	
Race	1 Mile	3 Miles	5 Miles	
% WHITE	95.3%	93.6%	92.1%	
% BLACK	0.1%	1.1%	1.0%	
% ASIAN	0.7%	0.6%	0.6%	
0/ 1/4/4/4/14	0.00/	0.00/	0.00/	
% HAWAIIAN	0.0%	0.0%	0.2%	
% HAWAIIAN % INDIAN	1.7%	0.0% 3.4%	0.2% 4.4%	
% INDIAN	1.7%	3.4%	4.4%	

<sup>\*</sup> Demographic data derived from 2010 US Census

