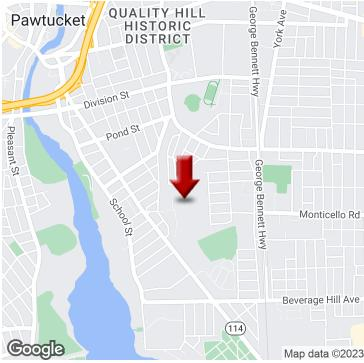
INDUSTRIAL FOR LEASE

UNIT 1 AT 89 DUNNELL LANE

89 Dunnell Ln, Pawtucket, RI 02860







OFFERING SUMMARY

AVAILABLE SF: 14.960 SF

\$5.00 SF/yr (NNN) LEASE RATE:

LOT SIZE: 1 SF

BUILDING SIZE: 63,820 SF

CLICK HERE TO VIEW VIDEO

PROPERTY OVERVIEW

FOR LEASE: 89 Unit 1 Dunnell Lane, Pawtucket, RI

14960± of space available with 7480 ± first floor with loading dock access

- 63,820±± SF Building
- 57,210± SF of Land
- Mill Style Building with Industrial Zoning (MO)
- 10+ parking spaces
- One (1) Loading Dock

Freight Elevator between floors

- 13-15 FT Clear Height
- Freight Elevator
- Minutes from I-95

KW COMMERCIAL 250 Wampanoag Trail, Unit 201 Riverside, RI 02915

MICHAEL ALVES

NE Regional Director 0: 401.523.9555 C: 401.523.9555 imcommercial@yahoo.com RI #B14141


We obtained the information above from sources we believe to be reliable. However, we have not verified its accuracy and make no guarantee, warranty or representation about it. It is submitted subject to the possibility of errors, ornissions, change of price, rental or other conditions, prior sale, lease or financing, or withdrawal without notice. We include projections, opinions, assumptions or estimates for example only, and they may not represent current or future performance of the property. You and you tax and legal advisors should conduct your own investigation of the property and transaction.

INDUSTRIAL FOR LEASE

UNIT 1 AT 89 DUNNELL LANE

89 Dunnell Ln, Pawtucket, RI 02860





KW COMMERCIAL 250 Wampanoag Trail,

Unit 201 Riverside, RI 02915

MICHAEL ALVES

NE Regional Director 0: 401.523.9555 C: 401.523.9555 imcommercial@yahoo.com RI #B14141

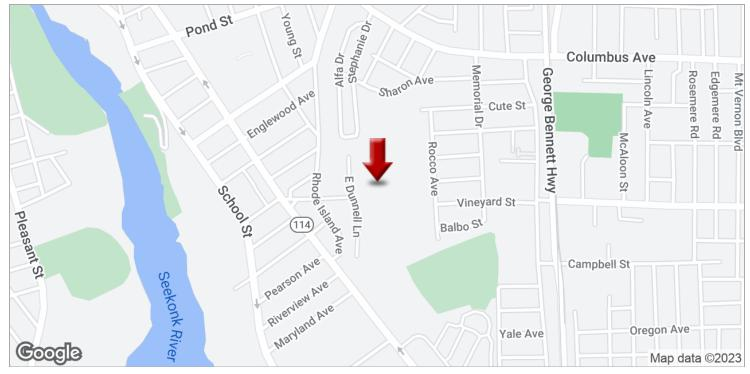
We obtained the information above from sources we believe to be reliable. However, we have not verified its accuracy and make no guarantee, warranty or representation about it. It is submitted subject to the obstained of errors, omissions, change of price, erretal or other conditions, prior sale, lease or financing, or withdrawal without notice. We include projections, opinions, assumptions or estimates for example only, and they may not represent current or future performance of the property. You and your tax and legal advisors should conduct your own investigation of the property and transaction.

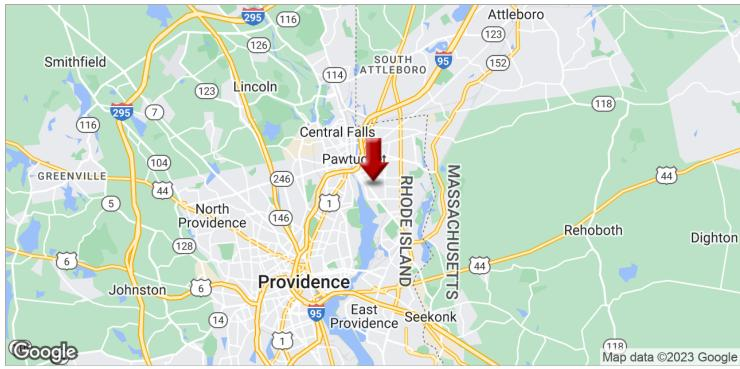
INDUSTRIAL FOR LEASE

UNIT 1 AT 89 DUNNELL LANE

89 Dunnell Ln, Pawtucket, RI 02860







KW COMMERCIAL 250 Wampanoag Trail, Unit 201 Riverside, RI 02915

MICHAEL ALVES

NE Regional Director 0: 401.523.9555 C: 401.523.9555 imcommercial@yahoo.com RI #B14141

We obtained the information above from sources we believe to be reliable. However, we have not verified its accuracy and make no guarantee, warranty or representation about it. It is submitted subject to the possibility of errors, ornissions, change of price, rental or other conditions, prior sale, lease or financing, or withdrawal without notice. We include projections, opinions, assumptions or estimates for example only, and they may not represent current or future performance of the property. You and you tax and legal advisors should conduct your own investigation of the property and transaction.